

#### **DISPLACEMENT**

### DCC Series 4-20mA 2-wire Output Displacement Transducer

- Electrical interface for industrial applications
- 4-20mA 2 wire interface
- Stainless steel
- High accuracy
- High cycle life
- High resolution



These transducers are for displacement / position measurement. They make an accurate position measurement of the movement of the armature (the sliding part) relative to the body of the displacement transducer.

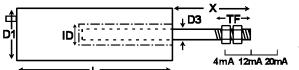
This transducer uses the Linear Variable Differential Transformer (LVDT) principle which means that it is probably the most robust and reliable position sensor type available. The strength of the LVDT sensor's principle is that there is no electrical contact across the transducer position sensing element which for the user of the sensor means clean data, infinite resolution and a very long life.

Our 4-20mA LVDT transducer has all of the benefits of the LVDT sensor principle with the added convenience of a 2-wire interface..

This series of displacement transducer is available as either an unguided, captive or spring return version.

## Unguided version.

DCC005U to DCC020U - End (axial) exit cable



D1=20.6mm ±0.12mm

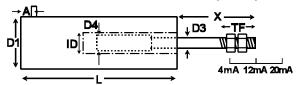
D3=2mm

ID=2.54mm

TGF=M3x0.5

X=Centre of range

DCC025U to DCC0400U - Side (radial) exit cable



D1=20.6mm ±0.12mm

D3=4.75mm

D4=5.97mm

ID=6.8mm

TGF=M5x0.8

X=Centre of range

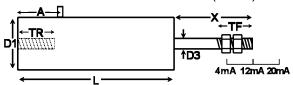
On our DCC unguided LVDTs the armature assembly is a separate component, to make measurement the user must guide the armature inside the body without touching the sides. Our DCC unquided position measurement transducers are where appropriate external guidance is available and give truly non-contact operation

Type	Range	Linearity error (% F.S.)	L	X (nom)	Total weight	Armature weight	TF	Inward over-travel
DCC005U	5mm	±0.5/±0.25/±0.1	64mm	33mm	74g	1.4g	18mm	12mm
DCC010U	10mm	±0.5/±0.25/±0.1	64mm	33mm	74g	1.8g	18mm	9mm
DCC015U	15mm	±0.5/±0.25/±0.1	64mm	33mm	74g	1.8g	18mm	7mm
DCC020U	20mm	±0.5/±0.25	64mm	33mm	74g	1.9g	18mm	4mm
DCC025U	25mm	±0.5/±0.25/±0.1	175mm	43mm	213g	17g	15mm	16mm
DCC050U	50mm	±0.5/±0.25/±0.1	203mm	69mm	270g	23g	15mm	22mm
DCC100U	100mm	±0.5/±0.25/±0.1	317mm	81mm	369g	37g	15mm	16mm
DCC150U	150mm	±0.5/±0.25/±0.1	430mm	120mm	497g	55g	15mm	29mm
DCC200U	200mm	±0.5/±0.25/±0.1	475mm	132mm	625g	71g	15mm	16mm
DCC300U	300mm	±0.5/±0.25	666mm	183mm	852g	100g	15mm	16mm
DCC400U	400mm	±0.5/±0.25	856mm	259mm	1.3kg	140g	29mm	27mm

Torque
Position
Pressure
Load Cells
Displacement
Instrumentation

## Captive guided version.

DCC025C to DCC0940C - Side (radial) exit cable



D1=20.6mm ±0.12mm A=23mm TGF=M5x0.8 TR=M5x0.8 / 11mm

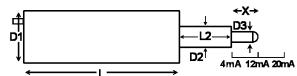
X=Centre of range

Our DCC captive guided displacement transducer has bearings to guide the armature inside the measurement sensor. Our DCC captive LVDTs are for position measurement applications where guidance may be poor and end bearings may be required.

Type	Range	Linearity error (% F.S.)	L	X (nom)	D3	Total weight	TF	Inward over-travel	Outward over-travel
DCC025C	25mm	±0.5/±0.25/±0.1	194mm	38mm	4.75mm	340g	15mm	10mm	12mm
DCC050C	50mm	±0.5/±0.25/±0.1	222mm	63mm	4.75mm	398g	15mm	13mm	10mm
DCC100C	100mm	±0.5/±0.25/±0.1	336mm	76mm	4.75mm	511g	15mm	10mm	14mm
DCC150C	150mm	±0.5/±0.25/±0.1	448mm	114mm	4.75mm	625g	15mm	24mm	15mm
DCC200C	200mm	±0.5/±0.25/±0.1	494mm	127mm	4.75mm	767g	15mm	8mm	14mm
DCC300C	300mm	±0.5/±0.25	684mm	178mm	4.75mm	1.0kg	15mm	12mm	17mm
DCC400C	400mm	±0.5/±0.25	875mm	254mm	4.75mm	1.4kg	32mm	22mm	25mm
DCC500C	500mm	±0.5/±0.25	1067mm	305mm	4.75mm	1.7kg	27mm	34mm	35mm
DCC760C	760mm	±0.5	1473mm	406mm	4.75mm	2.2kg	19mm	13mm	13mm
DCC940C	940mm	±0.5	1740mm	508mm	6.00mm	2.6kg	27mm	5mm	33mm

# Spring return version.

DCC005A to DCC020A - End (axial) exit cable



D1=20.6mm ±0.12mm

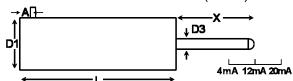
D2=8mm

D3=4.0mm

L2=36mm

X=Centre of range

DCC025A to DCC150A - Side (radial) exit cable



D1=20.6mm ±0.12mm

D3=4.75mm

A=9mm

X=Centre of range

Our DCC spring displacement transducer has bearings to guide the armature inside the measurement sensor and a spring which pushes the armature to the fully out position. Our DCC spring return LVDTs are appropriate where it is not possible to connect the transducer armature to the moving component being measured.

Type Range	Pango	Linearity error (%		Χ	Total	Spring force	Spring	Inward over-	Outward over-
	F.S.)	_	(nom)	weight	at X	rate	travel	travel	
DCC005A	5mm	±0.5/±0.25/±0.1	64mm	12mm	83g	100g	0.9N/cm	2mm	1mm
DCC010A	10mm	±0.5/±0.25/±0.1	64mm	13mm	83g	100g	0.8N/cm	0.3mm	1mm
DCC015A	15mm	±0.5/±0.25/±0.1	64mm	18mm	83g	150g	0.6N/cm	1mm	1mm
DCC020A	20mm	±0.5/±0.25	64mm	22mm	83g	175g	0.8N/cm	1mm	1mm
DCC025A	25mm	±0.5/±0.25/±0.1	182mm	38mm	227g	1.3N	0.2N/cm	1mm	13mm
DCC050A	50mm	±0.5/±0.25/±0.1	210mm	63mm	284g	2.0N	0.3N/cm	3mm	10mm
DCC100A	100mm	±0.5/±0.25/±0.1	324mm	75mm	398g	1.8N	0.2N/cm	8mm	14mm
DCC150A	150mm	±0.5/±0.25/±0.1	436mm	114mm	511g	6.0N	0.4N/cm	15mm	15mm

Specification					
Excitation/supply (acceptable)	12V to 36V				
Max loop resistance	(Vs-11) x 50Ohms (maximum)				
Output	4-20mA (4mA = inward full scale)				
Output ripple	50uA (peak-to-peak)				
Analogue output bandwidth	250Hz				
Linearity error (Standard)	±0.5% F.S.				
Linearity error (Optional on some models)	±0.25% F.S.				
Temperature coefficient (span)	±0.03% F.S. /°C (typical)				
Linearity error (Optional on some models)	±0.1% F.S.				
Operating temperature range	-10°C to 70°C				
Electrical termination	2m (integral cable) Longer available to order.				

Torque
Position
Pressure
Load Cells
Displacement
Instrumentation

20230106 - 2/3







Due to our policy of on-going development, DCC specifications may change without notice. Any modification to our DCC may affect some or all of the specifications for our equipment. All DCC dimensions and specifications are nominal.

#### DCC - WARNING - PERSONAL INJURY

Do not use our DCC as safety, emergency stop or feedback devices in any application where the failure of this product could result in damage to equipment, personal injury or death.

USA & Canada RDP Electrosense 2216 Pottstown Pike Pottstown, PA 19465 USA

Tel: 610-469-0850 Tel: 800-334-5838 Fax: 610-469-0852 Email: info@rdpe.com

20230106 - 3/3

Global Head Offiice RDP Electronics Ltd Grove Street, Heath Town Wolverhampton, West Midlands, WV10 0PY United Kingdom

Tel: +44 1902 457512 Email: sales@rdpe.com URL: www.rdpe.com

Torque
Position
Pressure
Load Cells
Displacement
Instrumentation